Technical Information TI 178C/07/en No. 50088968

Immersion Assembly for pH and Redox Sensors DipFit P CPA 140

Immersion assembly with flange connection for demanding processes.
Sensor holder with bayonet lock























Areas of application

- pH/Redox measurements in the chemical industry, for example for
 - production of synthetic materials and dyes,
 - production of pesticides and fertilisers;
- pH/Redox measurements in the petrochemical industry, for example for
- separation of oil and waste water,
- treatment of condensates;
- pH measurements in the pharmaceutical and cosmetic industries, for example for
 - production of soap,
 - production of proteins,
 - lipolysis;
- pH/Redox measurements in power plants and waste incinerating plants, for example for
 - monitoring of cooling water,
 - scrubbing of exhaust gases;
- pH/Redox measurements in extractive metallurgy and metal processing

Benefits at a glance


- Simple installation and removal of the electrode holder due to the bayonet mounting method
- Good sealing, even in media containing solid particles, due to the bayonet mounting method
- Suitable for use at high pressures and temperatures (up to 10 bar and max. 150 °C)
- Immersion length from 500 to 2500 mm
- Integrated potential matching pin made of Hastelloy C4 or tantalum
- Reduced condensation due to an active-breathing Goretex[®] filter
- Three mounting positions for pH, Redox and temperature sensors plus a cleaning head
- Spray and ultrasonic cleaning can be retrofitted easily
- Flexible connection to the process by means of various flanges (DIN, ANSI, JIS)

Quality made by Endress+Hauser

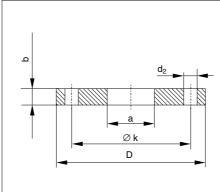




Stainless steel version

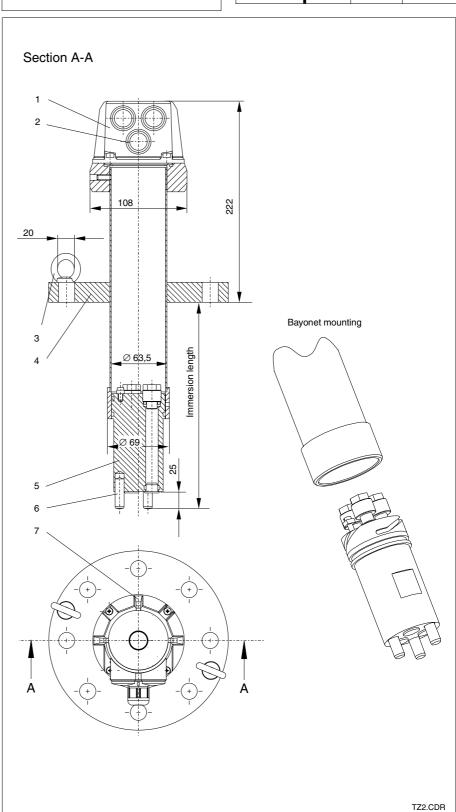


Stainless steel version



		Flange	
	DN 80 PN 16	ANSI 3" 150 lbs	JIS 10K 80A
D	200	190,5	185
Øk	160	152,4	150
d ₂	18	19	19
b	20	23,8	18
а	63,5	63,5	63,5
Screws	M 16	M 16	M 16


Dimensions of fixed flange



Dimensions of the stainless steel assembly DipFit P CPA 140

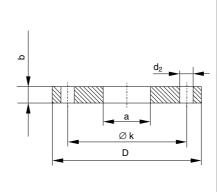
- 1 Assembly head 2 Cable gland Pg 13.5 3 Screw-in lifting eyes
- 4 Fixed flange 5 Electrode holder
- 6 Shock-protection studs (stainless steel 1.4401) 7 Goretex® filter

PVDF version



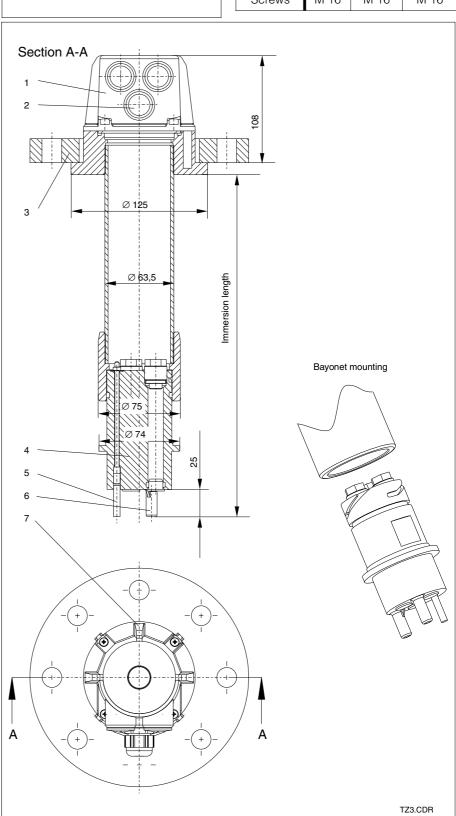
Top view of the electrode holder with one electrode installed

PVDF version



	Flange		
	DN 80 PN 16	ANSI 3" 150 lbs	JIS 10K 80A
D	200	200	185
Øk	160	152	150
d ₂	18	19	19
b	22	22	18
а	110	110	110
Screws	M 16	M 16	M 16

Dimensions of loose flange

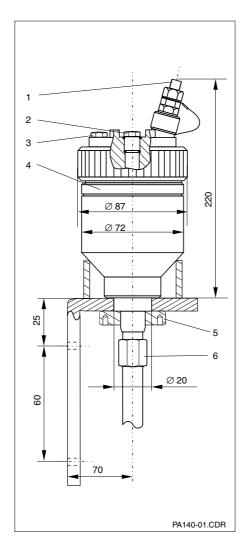


Dimensions of the PVDF assembly DipFit P CPA 140

- Assembly head
 Cable gland Pg 13.5
 Loose flange
 Electrode holder

- 6 Shock-protection studs 7 Goretex® filter

Accessories





KCI reservoir mounted on top of the assembly CPA 140

KCI reservoir CPY 7:

- 1 Valve
- 2 Dummy plug; reference electrode position
- 3 Dummy plug; manometer position
- 4 Filling mark
- 5 Securing nut for electrolyte vessel
- 6 Hose coupling

KCI reservoir

- for supplying liquid filled pH electrodes with KCI electrolyte
- maximum effective volume 200 ml
- available with wall-mounting bracket or
- direct mounting on assembly without further securement

Technical data

General	data
---------	------

Manufacturer	Endress+Hauser
Designation	DipFit P CPA 140

Installation

Immersion length	500 2500 mm
Electrode length	120 mm
Number of mounting positions in sensor holder	3 cable glands Pg 13.5
Required installation cross-section	DN 80
Cable gland	2 cable gland Pg 16; 1 cable glands Pg 13.5

Mounting

А	Without flange
В	Flange DN 80 PN 16
D	Flange ANSI 3", 150 lbs
E	Flange JIS 10K 80A

Weight

PVDF (500 mm / 2500 mm)	Approx. 2.5 kg / approx. 3.0 kg
Stainless steel 1.4404 (500 mm / 2500 mm)	Approx. 8.0 kg / approx. 12.0 kg

Materials in contact with medium

Immersion tube	PVDF / stainless steel 1.4404
O rings	EPDM / Viton / Chemraz / Fluoraz

Sensor holder

Sensor holder	PVDF / stainless steel 1.4404
Potential matching pin	Hastelloy C4 / tantalum
Shock-protection studs	PVDF / 1.4401
Dummy plugs	PEEK

Materials not in contact with medium

Protective cap	PP-GF 20
Protective cover for KCl reservoir	Stainless steel 1.4571
Screw-in lifting eyes	Stainless steel 1.4301

Operating data

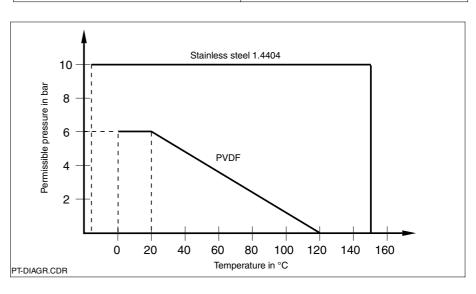
Operating pressure

PVDF version	Max. 6 bar (at 20 °C)
Stainless steel 1.4404 version	Max. 10 bar

Operating temperature

PVDF version	0 +120 °C
Stainless steel 1.4404 version	-15 +150 °C (EPDM 140 °C)

Pressure / temperature diagram






Note

The operating limits of the entire system are determined by the operating limits of the individual components

used (assembly, sensors, cables, accessories, etc.)!

How to order



Accessories

O-ring sets

- EPDM
 - Viton
 - Chemraz
 - Fluoraz
 Order No. 50089297
 Order No. 50089298
 Order No. 50089299

